

**RoHS Compliant** 

# Datasheet of SAW Duplexer 2520 Band8 for Base station

KYOCERA Part No.: SD25 0942R9UUA1

1/8

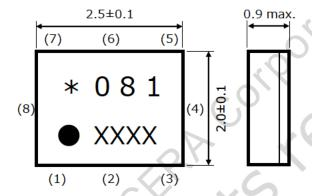


#### **Rating**

Items	Rating	Unit	Note
Operating Temperature Range	-40 to +95	deg.C	
Storage Temperature Range	-40 to +95	deg.C	
Max Input Power (Tx port)	+30	dBm	LTE 5MHz (PAR=6.95dB) 10 years @95deg.C
Tx Port Nominal Impedance	50+3.0nH	ohm	Unbalance
Ant. Port Nominal Impedance	50//11nH	ohm	Unbalance
Rx Port Nominal Impedance	50+1.0nH	ohm	Unbalance

#### **Dimensions**



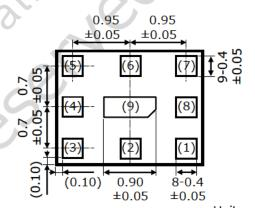


\* : Identification logo 081 : Identification no.

• : Index mark of pin 1

XXXX : Production code

(Bottom View)

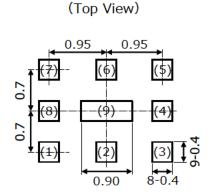


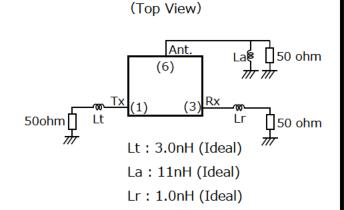
Unit: mm

Pin No.	Function
(1)	Tx
(3)	Rx
(6)	Ant.
Others	GND

#### **Recommendable Land Pattern**

#### **Measurement Circuit**



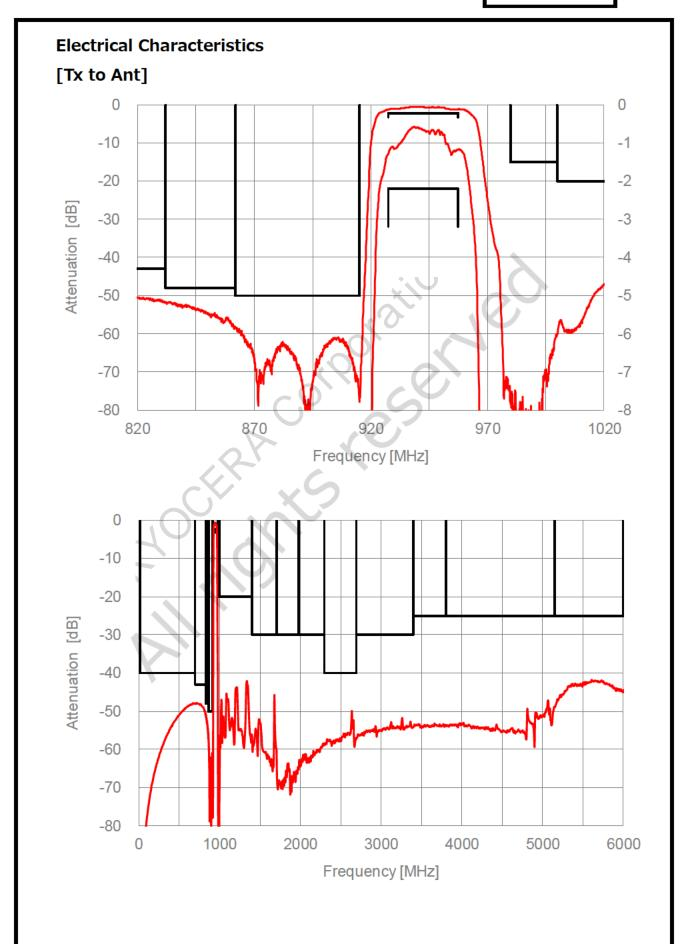




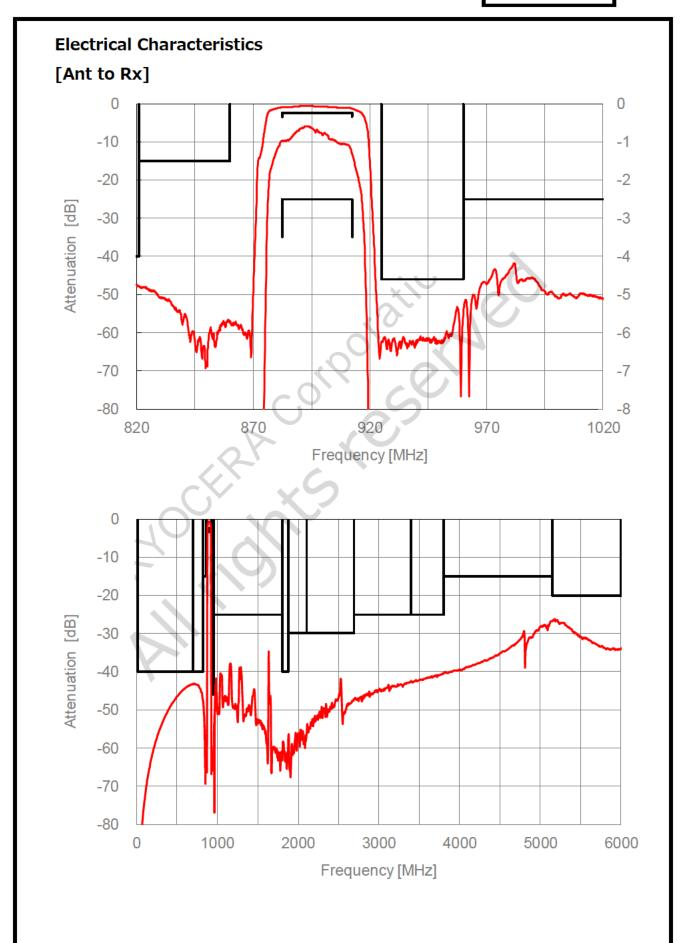
## **Electrical Characteristics**

ITEMS		Frequency (MHz)		Characteristics			Unit	Note		
			(******			min.	typ.	max		
Tx to Ant Insertion Loss		S	925	-	960	-	1.3	2.2	dB	Average over any 5MHz
	Ripple(any 5MHz)		925	-	960	-	0.8	2.2	dB	
	VSWR	Tx	925	_	960	_	1.6	2.1	_	
		Ant	925	-	960	-	1.8	2.5	-	
	Attenuation		10	-	699	40	48	-	dB	
			699	-	832	43	48	-	dB	
			832	-	862	48	52	-	dB	
		862	_	915	50	58	-	dB		
			980	-	1000	15	60	-	dB	
			1000	_	1400	20	42	-	dB	
			1400	_	1710	30	46	-	dB	
			1710	_	1980	30	64	-	dB	
			1980	-	2300	30	58	-	dB	
			2300	_	2690	40	50	-	dB	
			2690	_	3400	30	52	-	dB	
			3400	_	3800	25	53	-	dB	
		3800	_	5150	25	47	- T	dB		
			5150	_	6000	25	42	-	dB	
Ant to Rx	Insertion Los	S	880	_	915	-	1.4	2.5	dB	Average over any 5MHz
	Ripple(any 5l	MHz)	880	_	915	-	0.9	2.5	dB	i i
	VSWR	Rx	880	- (	915	- /	16	2.0	-	
		Ant	880	-	915	_	16	2.2	_	
	Attenuation		10	(-)	699	40	43	-	dB	
			699	-	821	40	43	-	dB	
			821	_	860	15	48	-	dB	
			925	_	960	46	53	<u> </u>	dB	
			960	_	1805	25	35	-	dB	
			1805	_	1880	40	57	<u> </u>	dB	
			1880	Y	2110	30	55	-	dB	
			2110		2690	30	42	-	dB	
10		2690		3400	25	42	-	dB		
		3400	_	3800	25	41	-	dB		
			3800		5150	15	27	<u> </u>	dB	
			5150	_	6000	20	26	_	dB	
TX to RX	Isolation		880	-	915	55	62	-	dB	Average over any 5MHz
			925	_	960	49	61	-	dB	Average over any 5MHz

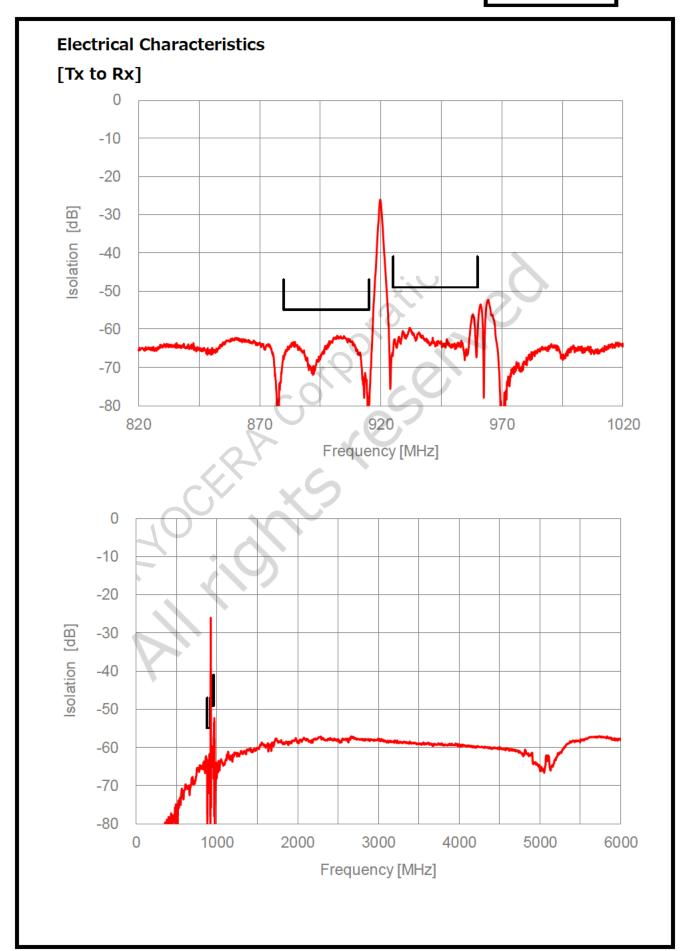






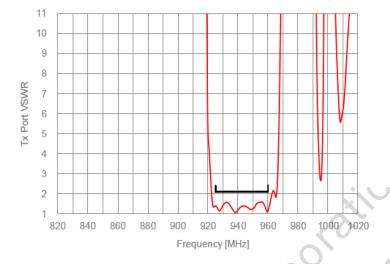


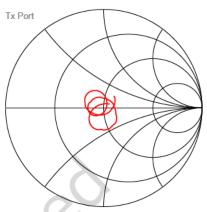




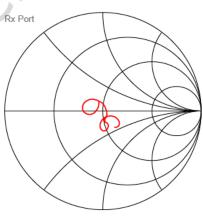


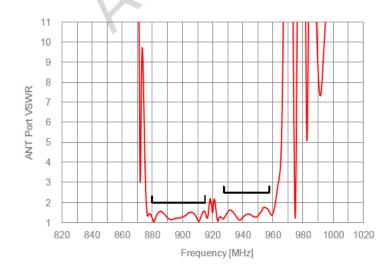
#### **Electrical Characteristics**

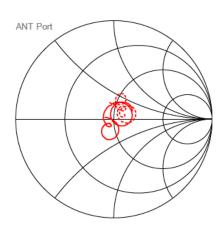








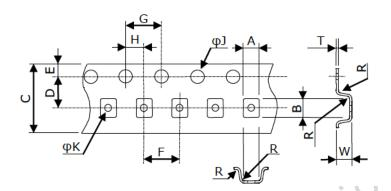






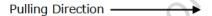
# **Tape & Reel Specification**

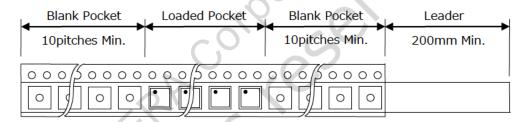
## [Tape]



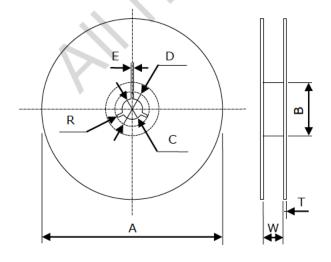
	Unit : mm
Part	Dimension
Α	2.3±0.1
В	2.8±0.1
С	8.0±0.1
D	3.50±0.05
E	1.75±0.10
F	4.0±0.1
G	4.0±0.1
Η	2.00±0.05
φJ	1.5±0.1
φК	1.0±0.1
R	0.3 Max
W	0.9±0.1
Т	0 20±0.05

W: Dimension is depth of pockets.





# [Reel]



8/8



#### **Notice**

- 1. Characteristics described in this datasheet are for references specifications shall be based on written documents agreed by each party.
- 2. Contents in this datasheet are subject to change without notice. It is recommended to confirm the latest information at the time of usage. Also, this datasheet is revised once a year. We may not be able to accept requests based on old datasheets.
- 3. Products in this datasheet are intended to be used in general electronic equipment such as office equipment, audio and visual equipment, communication equipment, measurement instrument and home appliances. It is absolutely recommended to consult with our sales representatives in advance upon planning to use our products in applications which require extremely high quality and reliability such as aircraft and aerospace equipment, traffic systems, safety systems, power plant and medical equipment including life maintenance systems.
- 4. Even though we strive for improvements of quality and reliability of products, it is requested to design with enough safety margin in equipment or systems in order not to threaten human lives directly or damage human bodies or properties by an accidental result of products.
- 5. It is requested to design based on guaranteed specifications for such as maximum ratings, operating voltage and operating temperature. It is not the scope o our guarantee for unsatisfactory results due to misuse or inadequate usage of products in the datasheet.
- 6. Operation summaries and circuit examples in this datasheet are intended to explain typical operation and usage of the product. It is recommended to perform circuit and assembly design considering surrounding conditions upon using products in this datasheet.
- 7. Technical information described in this datasheet is meant to explain typical operations and applications of products, and it is not intended to guarantee or license intellectual properties or other industrial rights of the third party or Kyocera.
- 8. Trademarks, logos and brand names used in this datasheet are owned by Kyocera or the corresponding third party.
- 9. Certain products in this datasheet are subject to the Foreign Exchange and Foreign Trade Control Act of Japan, and require the license from Japanese Government upon exporting the restricted products and technical information under the law. Besides, it is requested not to use products and technical information in the datasheet for the development and/or manufacture of weapons of mass destruction or other conventional weapons, nor to provide them to any third party with the possibility of having such purposes.
- 10. It is prohibited to reprint and reproduce a part or whole of this datasheet without permission.